



Content

Topics	1
History and keyboard parts	2
Keyboard parts	3
"Function" Keys	q
Contact Keyboard	6
Numbers Keyboard	8
Mouse Keyboard	13
Danger on the INTERNET	15






UNIT 2 TOPICS

TOPICS

- The keyboard
- Function Keys
- Numbers keypad and typewriter keys
- Special keys (enter, capitals, shift, space bar and mouse keys)



COMPETENCES AND ACHIEVEMENT INDICATORS

CONCEPTUAL ACHIEVEMENT

Recognizes the function of the keyboard. Identifies the location of the groups of keys.

PROCEDIMENTAL ACHIEVEMENT

Uses the special keys (enter, capitals, shift, space bar, mouse keys)

ATTITUDINAL ACHIEVEMENT

Applies the suggestions about the care of the keyboard.


You should know

that:



UnThe Keyboard is very important for the computer.





MAIN PARTS OF THE KEYBOARD





FUNCTION KEYS

The Function Keys are located at the upper part of the keyboard and are named by F1, F2,....F11, F12









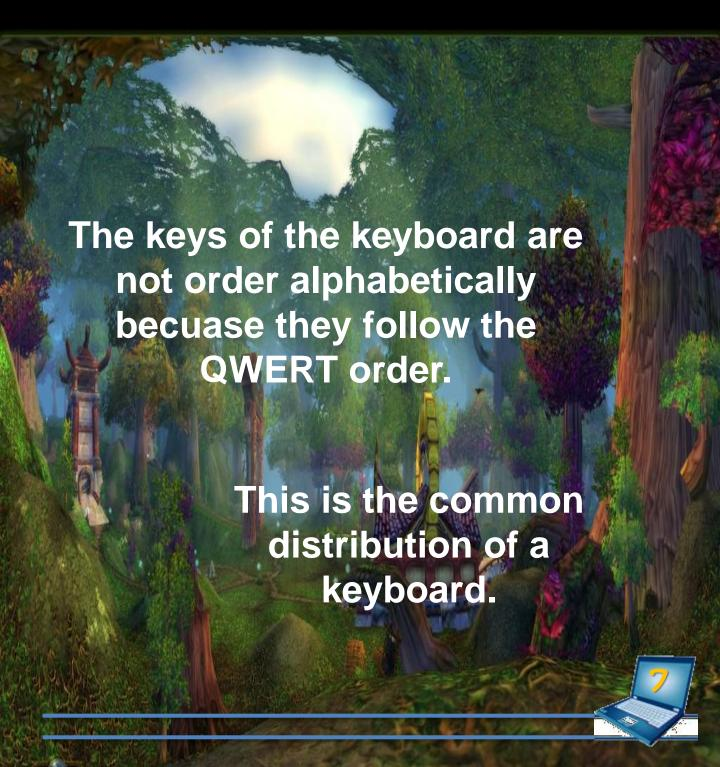
Contact keyboards require the interaction between a user and the keyboard

Contact keyboarda are usually mechanical and have small switches in each key. Whe the key is pressed the switch turns on and marks.

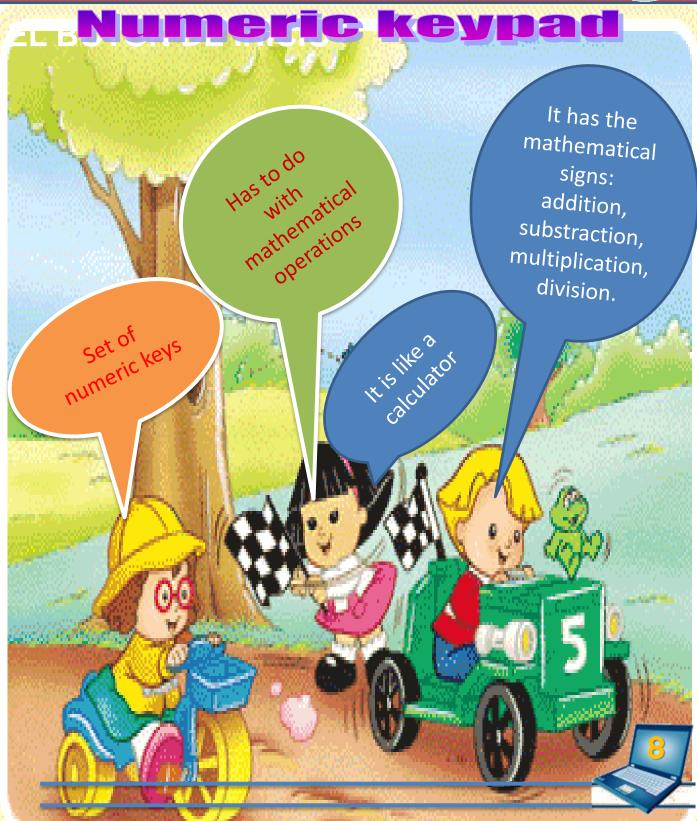
The Contact keyboards get dirty easily.

It is important to be careful when you work on the computer, because if you place hot drinks near it the vapor damages it.



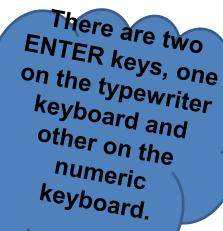



















ACTIVITY 1

What is the Keyboard made of:? C.P.U.

KEYS

HARD PART

TABLE



Drag the triangles to the right answer

THE PARTS
OF THE
KEYBOARD
ARE

NUMERIC

FUNCTION

SOFT PART

DESIGN



Drag the circles to the right answer

To drag the triangles or circles, place the cursor on them and with the primary button pressed, drag them



ACTIVITY 2



ALPHANMERIC MEANS

PARTE NUMÉRICA

PARTE ALFABÉTICA

Does the keyboard have the keys ordered aphabetically?

ANSWER TRUE OR FALSE

FALSE TRUE



CHOOSE THE RIGHT ANSWER BY COLORING THE **ARROW IN YELLOW**

To color the arrow you select it, then you de CLICK on it with the primary button of the mouse. Then, you choose the color from the colors box displayed on the format bar.



ACTIVIDAD 3



The Function Keys are on:

The left side

The right side

Upper part



Place the arrow next to the right answer



To move the arrow, you place the cursor on it and with the primary button pressed you drag it.

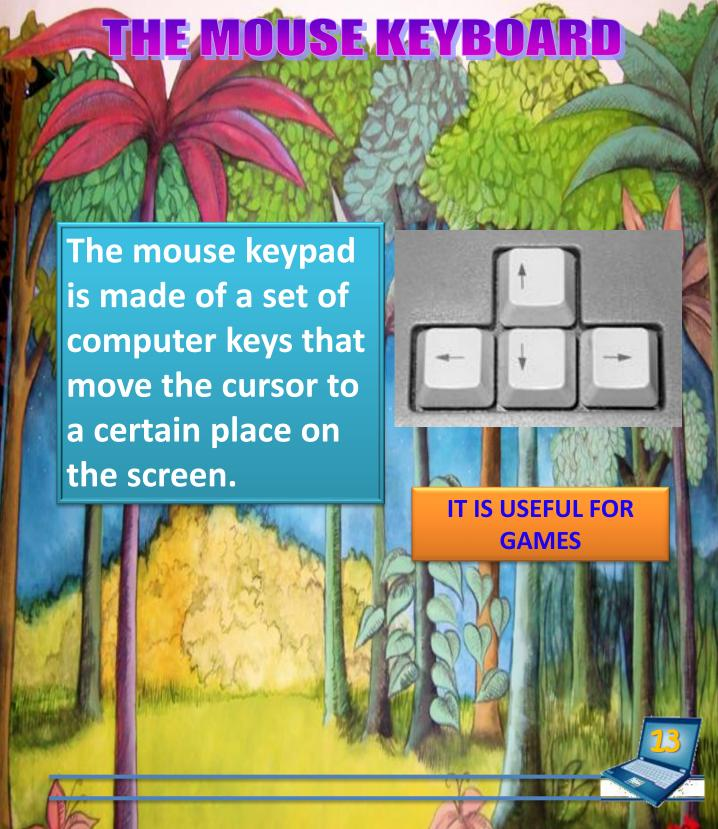
When you press the arrow for a while, the cursor changes from one arrow to four arrows, like this:

Mover













RECOMMENDATIONS

WE SHOULD BE CAREFUL WHEN USING INTERNET

FOLLOW THE INSTRUCTIONS FROM THE VIDEO

ASK YOUR PARENTS IF A PROGRAMM IS SAFE

TECHNOLOGY IS ALSO RISKY







ACTIVITY 4

TRUE OR FALSE

THE KEYBOARD IS PART OF THE HARDWARE

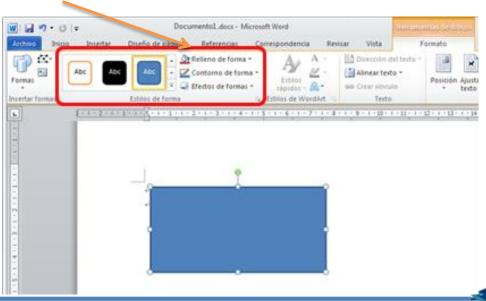
Color the right star





TRUE

To color the right star, you double click on it and choose the "painiting jar"









Gimnasio Virtual San Francisco Javier «Values and technology for the formation of the human»

Cajicá, Cundinamarca. Km 2 Vía Tabio Colombia

